THE NEW RANGE ROVER





ABOVE & BEYOND



176 UYP

True leaders shape history. They dream bigger, push harder. They turn possibilities into reality, creating legacies that define a generation. Range Rover is a leader. The first luxury SUV of its kind, it helped transform the world of refined motoring. 50 years later, the New Range Rover builds on that incomparable achievement. With compelling design and greater levels of elegance, exclusivity and luxury, it leads by example.



ABOVE & BEYOND

THE NEW

RANGE ROVER

DISTINGUISHED DESIGN REFINEMENT AND LUXURY INTUITIVE TECHNOLOGY HEIGHTENED PERFORMANCE EXCEPTIONAL CAPABILITY ELEGANT PERSONALISATION





PRESENCE AND PROFILE

An effortlessly modern interpretation of the Range Rover profile seamlessly integrates into an instantly recognisable silhouette. Wherever you are in the world, the world will know what you're driving.



STATURE AND POISE

Range Rover's imposing face communicates a character of unparalleled presence and supreme stature, contrasted by its reductive, modern detail. And, for the first time on Range Rover, 23" wheels* enhance the vehicle's consummate proportions and undoubted poise.



*Optional feature.

CLEAN AND ESSENTIAL

A uniquely distinctive design, defined by its uninterrupted edge, accentuates Range Rover's strong, beautifully sculpted body. Flush elements, clean expansive surfaces, hidden-until-lit tail lamps and precise detailing take the design philosophy to new levels of emotional engagement.



FIVE OR SEVEN SEATS

A choice of Standard or Long Wheelbase body designs provides elevated luxury for five or seven adults, all delivered while retaining the unmistakeable Range Rover profile and Command Driving position.



Vehicles shown include Range Rover First Edition in Sunset Gold in Satin finish and Range Rover Autobiography Long Wheelbase in Charente Grey.

INTUITIVE AND RELEVANT

Range Rover features a modern and sophisticated interior, underpinned by its impeccable reductive nature, tactile materials and an intuitive approach to relevant technology. No detail has been overlooked. Nothing is for show.



DETAILS AND CHOICES

Elegant, refined surfaces and the finest materials create a calm sanctuary, combining luxury and wellbeing. The choice of sustainable and contemporary technical fabrics includes a combination of Ultrafabrics[™] and Kvadrat[™] premium textile on the seats and cabin trim for the first time. Natural wood veneers and metal details* are embraced with the highest levels of precision.





SV BESPOKE

Complement Range Rover's unparalleled history of luxury design with SV Bespoke. Paint personalisation options include SV Bespoke Premium Palette and SV Bespoke Match to Sample. A range of wheels, fine materials* and finishes* let you design the ultimate Range Rover.

FIND OUT MORE




REFINEMENT AND LUXURY



PEACE AND TRANQUILLITY


The new Meridian[™] Signature Surround Sound System¹² features next-generation Active Noise Cancellation, delivered via world-first headrest speakers to create quiet zones. Combined with acoustic laminated glass, they help create a peaceful haven from the outside world.



WELLNESS AND WELLBEING

Range Rover's Cabin Air Purification Pro system¹ features PM2.5 filtration. The nanoe™ X technology significantly reduces odours, bacteria, allergens and pathogens, including the SARS-COV-2 virus². The system can be operated remotely, meaning the vehicle is ready ahead of your journey. And the CO₂ management enhances wellness and alertness, monitoring levels inside the cabin and automatically refreshing the air when needed.







SPACE AND ACCOMMODATION

With the seven-seat Long Wheelbase, up to seven adults can enjoy the luxury travel Range Rover provides. With no compromise on design or comfort, passengers in all three rows benefit from Semi-Aniline* and heated leather seats. These are also enhanced with powered movement, USB-C ports and task lighting.

VERSATILE AND CONVENIENT

Range Rover offers heightened flexibility to suit your day-to-day life and special occasions. The Tailgate Event Suite¹ adds mounted leather cushions, tailgate speakers and lighting – bringing even more luxury to the trademark split-tailgate. And the auto-folding loadspace cover¹² and versatile loadspace floor¹ provide everyday convenience.



C BUILD YOUR OWN

INTUITIVE TECHNOLOGY

Seamlessly integrated connectivity and convenience at every turn. Advanced Pivi Pro infotainment is always on, always connected, always up to date. You can intuitively control your Range Rover through the curved, floating 13.1" Touchscreen. Haptic controls provide new levels of visual sophistication and tactility. With Online Pack with Data Plan* and Amazon Alexa, you can control your music, find parking and control smart devices at home. A new high-resolution 13.7" Interactive Driver Display offers configurable layouts and important information at a glance.



*Fair use policy may apply. Standard 1 year subscription, which can be extended after the initial term advised by your Land Rover Retailer. In car features should be used by drivers only when safe to do so. Drivers must ensure they are in full control of the vehicle at all times. Pivi and InControl features, options, third party services and their availability remain market dependent - check with your Land Rover Retailer for local market availability and full terms. Mobile network connectivity cannot be guaranteed in all locations. Information and images displayed in relation to the InControl technology, including screens or sequences, are subject to software updates, version control and other system/visual changes depending on options selected. Amazon, Alexa and all related logos are trademarks of Amazon.com, Inc. or its affiliates. Certain Alexa functionality is dependent on smart home technology. Use of Amazon Alexa requires an Amazon account.

EXCLUSIVE AND ENRICHING

Executive Class rear seats¹² offer customary Range Rover comfort, including Hot Stone Massage seats¹²³. Seamlessly integrating with a power deploying centre console. Featuring a new 8" Rear Seat Touchscreen Controller and 11.4" Rear Seat Entertainment¹³ with curved glass and 16:9 Full HD – combining four-seat luxury with five-seat convenience.



CLARITY AND VISION

For enhanced visibility and safety, Digital LED headlights¹ with Predictive Adaptive Front Lighting use navigation data to pre-emptively follow the road ahead. The optional ClearSight interior rear view mirror² gives an unobstructed view of the road behind you. Included with 3D Surround Camera, ClearSight Ground View³ effectively lets you see 'through' the bonnet, while manoeuvring lights illuminate the ground at low speed to help guide you safely into tight spots.



HEIGHTENED PERFORMANCE

handling and a smoother ride through features including Adaptive Dynamics



LUXURY AND SUSTAINABILITY

The Range Rover Plug-in Hybrid is available in 440HP or 510HP variants to provide sustainable luxury and elevated comfort, while delivering overall CO₂ emissions as low as 18g/km*. You can choose between Hybrid, EV and Save driving modes to optimise the powertrain for any journey. Capable of extended-range all-electric driving of up to 70 miles (113km)*, the EV mode delivers zero tailpipe emissions while driving.



*The figures provided are as a result of official manufacturer's tests in accordance with EU legislation with a fully charged battery. For comparison purposes only. Real-world figures may differ. CO₂, fuel economy, energy consumption and range figures may vary according to factors such as driving styles, environmental conditions, load, wheel fitment, accessories fitted, actual route and battery condition. Range figures are based upon production vehicle over a standardised route.

POWER AND EFFICIENCY

The new 530HP 4.4-litre V8 produces maximum torque of 750Nm. It takes Range Rover from 0-60mph (100km/h) from 4.4 (4.6) seconds with Dynamic Launch engaged. Cleaner, more efficient mild hybrid technology is available with a range of diesel and petrol engines.



EXCEPTIONAL CAPABILITY

Range Rover possesses a unique skill set, including peerless refinement, cosseting comfort, and assured and confident on-road handling. All Wheel Steering is fitted as standard and delivers an even more refined drive, with high-speed stability and enhanced low-speed agility And, with a turning circle of under 11 metres (36 feet)¹, this is the most manoeuvrable Range Rover ever. Electronic Air Suspension with Dynamic Response Pro² includes pre-emptive technology for a smoother drive through corners, while Terrain Response 2 automatically adapts your vehicle's system to any surface or conditions. Both these systems come as standard.



¹Standard wheelbase only. Long wheelbase turning circle is 11.54 metres (37 ft 10"). ²Optional linked feature.

CHOOSE YOUR MODEL

From rich, vibrant colours, to a variety of wheels and your choice of wheelbase, your Range Rover begins the moment you select your model.



RANGE ROVER

RANGE ROVER AUTOBIOGRAPHY

For full feature and option availability please refer to the accompanying Specification and Price Guide or visit your local Land Rover Retailer.



RANGE ROVER FIRST EDITION

THE NEW RANGE ROVER SV

The exceptional Range Rover SV offers greater choice, heightened craftsmanship and tactile enhancements for those seeking true distinction. It's luxury you can touch as well as see.





Vehicle shown is Range Rover SV in Eiger Grey with optional features fitted.



SV SIGNATURE SUITE

The new four-seat SV Signature Suite* provides the ultimate passenger experience on Long Wheelbase models. This luxurious configuration includes an Electrically Deployable Club Table, plus electrically deployable cupholders. It combines with a fixed full-length rear console for the ultimate in luxury.





SV INTREPID THEME

Dynamic. Stealth-like in character. Anthracite metal-plated accents with Graphite Atlas combine with the exclusive Range Rover script, make SV Intrepid even more striking. Unique interior details, including exclusive veneers* and a Satin Black ceramic gear selector, add to SV Intrepid's undoubted appeal.





SV SERENITY THEME

Pure luxury with subtle accents to emphasise its exclusivity. Exterior details shine in Corinthian Bronze. Exclusive two-tone interior colourways, including Caraway Near-Aniline leather rear seats and Perlino Semi-Aniline leather front seats, accentuate SV Serenity's luxurious credentials.






LAND ROVER ACCESSORIES

Range Rover accessories offer all the quality and refinement customers expect from the makers of the original luxury SUV. Electrically Deployable Side Steps make getting in and out easier. You can also use them to help you reach the roof when the doors are closed. Range Rover remains the brand of choice for pet owners, offering a wide range of Pet Packs and accessories.





THE RANGE ROVER COLLECTION

Refinement is all in the details. It's a story told in the quality of our materials and sophisticated design. See it in our exclusive collection of lifestyle accessories and leather goods, inspired by the luxurious Range Rover interiors. Choose an elegant cross-grained leather wallet with a chevron printed inner lining and a Range Rover rotary dial detail, or lightweight aviator-style sunglasses, machined from a Japanese beta-titanium.

FIND OUT MORE







COMPARE OUR VEHICLES Select up to three Land Rover vehicles Y and compare them side by side





Important Notice: Important note on imagery & specification. The global shortage of semiconductors is currently affecting vehicle build timings. This is a very dynamic situation, and as a result imagery used within the website at present may not fully reflect current specifications for features, options, trim and colour schemes. Please consult your Retailer who will be able to confirm any current restrictions with you in order to allow an informed choice.

Jaguar Land Rover Limited is constantly seeking ways to improve the specification, design and production of its vehicles, parts and accessories and alterations take place continually, and we reserve the right to change without notice. Some features may vary between optional and standard for different model years. The information, specification, engines and colours on this website are based on European specification and may vary from market to market and are subject to change without notice. Some vehicles are shown with optional equipment and retailer fit accessories that may not be available in all markets. Please contact your local retailer for local availability and prices. Colours: Image colours reproduced here are provided for illustrative purposes only. Colours are reproduced on screen and may therefore vary compared to the actual finish. The company reserves the right to alter or withdraw any colour finish without notice. Some of these colours may not be obtainable in your country. Please check availability of colours and current specifications with your Land Rover Retailer. Distributors and Retailers are not agents of Jaguar Land Rover Limited to any express or implied undertaking or representation. Information and images displayed in relation to the InControl technology, including Touchscreen, App screens, or sequences are subject to regular software updates, version control and other system/visual changes depending on options selected. Optional features and their availability may differ by vehicle specification (model and powertrain), or require the installation of other features in order to be fitted. Please contact your local Retailer for more details, or configure your vehicle online. All in car features should be used by drivers only when safe for them to do so. Drivers must ensure they are in full control of the vehicle at all times. Certain features require an appropriate SIM with a suitable data contract, which will require a further subscription after the initial term advised by your Retailer. CO2 and fuel economy figures may vary according to wheel fitment and optional extras fitted. Amazon, Alexa and all related logos are trademarks of Amazon, Alexa and all related logos are trademarks of Amazon, Alexa and all related logos are trademarks of Amazon. is Range Rover First Edition in Sunset Gold in Satin finish with optional features fitted.



Castrol EDGE Professional exclusively **EDGE** recommended by Land Rover.



Apple[®] is a registered trademark of Apple Inc. registered in the US and other countries.

Meridian[™] is a registered trademark of Meridian Audio Ltd.



Trifield and the three fields device is a trademark of Trifield Productions Ltd.



ABOVE & BEYOND

Jaguar Land Rover Limited. Registered Office: Abbey Road, Whitley, Coventry CV3 4LF United Kingdom Registered in England: Number 1672070 landrover.co.uk © Copyright Jaguar Land Rover Limited 2022.

TECHNICAL SPECIFICATION 2022 THE NEW RANGE ROVER





ABOVE & BEYOND

ENGINES AND TECHNICAL SPECIFICATION

Range Rover features our most advanced powertrains yet, providing new levels of performance, efficiency and refinement. Choose from petrol, diesel or the new extended-range Plug-in Hybrid for all-electric, zero tailpipe emissions driving.



STANDARD WHEELBASE

View the available powertrains, their fuel economy and specifications.



LONG WHEELBASE / LONG WHEELBASE SEVEN SEATS

View the available powertrains, their fuel economy and specifications.



DIMENSIONS AND CAPABILITIES

View the ride height, turning circle and other capability specifications.

POWERTRAIN		DIESEL MHEV		PETROL MHEV	
		D300	D350	P400	
Mild Hybrid Electric Vehicle (MHE)	/)				
Transmission			Automatic	Automatic	Automatic
Driveline			All Wheel Drive (AWD)	All Wheel Drive (AWD)	All Wheel Drive (AWD)
Maximum power (HP (kW)/rpm)			300 (221)/4,000	350 (258)/4,000	400 (294)/5,500-6,500
Maximum torque (Nm/rpm)			650/1,500-2,500	700/1,500-3,000	550/2,000-5,000
Capacity (cc)			2,997	2,997	2,996
No. of cylinders/Valves per cylinde	er		6/4	6/4	6/4
Cylinder layout			In-line	In-line	In-line
Bore/stroke (mm)			83/92.31	83/92.31	83/92.29
Compression ratio (:1)		15.5	15.5	10.5	
FUEL ECONOMY – WLTP*					
	Low	mpg (l/100km)	24.8 - 22.1 (11.4 - 12.8)	25.0 - 21.7 (11.3 - 13.0)	19.9 - 19.2 (14.2 - 14.7)
	Medium	mpg (l/100km)	36.2 - 34.4 (7.8 - 8.2)	36.2 - 34.4 (7.8 - 8.2)	29.7 - 28.0 (9.5 - 10.1)
WLTP Consumption	High	mpg (l/100km)	47.1 - 43.5 (6.0 - 6.5)	47.1 - 43.5 (6.0 - 6.5)	35.8 - 33.2 (7.9 - 8.5)
	Extra High	mpg (l/100km)	38.7 - 35.3 (7.3 - 8.0)	38.7 - 35.3 (7.3 - 8.0)	31.0 - 28.2 (9.1 - 10.0)
	Combined	mpg (l/100km)	37.2 - 34.4 (7.6 - 8.2)	37.2 - 34.0 (7.6 - 8.3)	29.7 - 27.7 (9.5 - 10.2)
WLTP CO ₂ Emissions	Combined	g/km	198 - 215	198 - 217	215 - 230
Fuel tank capacity - useable litres			80	80	90
Selective Catalytic Reduction Filter/Gasoline Particulate Filter (SCRF/GPF)		F/GPF)			

*The figures provided are as a result of official manufacturer's tests in accordance with EU legislation with a fully charged battery. For comparison purposes only. Real-world figures may differ. CO₂, fuel economy, energy consumption and range figures may vary according to factors such as driving styles, environmental conditions, load, wheel fitment, accessories fitted, actual route and battery condition. Range figures are based upon production vehicle over a standardised route.

		DIESEL MHEV	PETROL MHEV
PERFORMANCE	D300	D350	P400
Acceleration (secs) 0-60mph (0-100km/h) with Dynamic Launch	6.5 (6.9)	5.8 (6.1)	5.5 (5.8)
Maximum speed mph (km/h)	135 (218)	145 (234)	150 (242)
BRAKES			
- ront type	Ventilated disc	Ventilated disc	Ventilated disc
ront diameter (mm)	380	380	380
Rear type	Ventilated disc	Ventilated disc	Ventilated disc
Rear diameter (mm)	355	355	355
Park Brake	Electric Park Brake (EPB) integrated into brake caliper		
VEIGHTS (kg)*			
Inladen weight (EU)**	2,505	2,505	2,454
nladen weight (DIN)†	2,430	2,430	2,379
Gross Vehicle Weight (GVW)	3,350	3,350	3,350
OWING (kg)			
Jnbraked trailer	750	750	750
/laximum towing	3,500	3,500	3,500
Maximum coupling point (nose weight)	150	150	150
Maximum vehicle and trailer combination	6,850	6,850	6,850
ROOF CARRYING (kg)			
Maximum roof load (including cross bars)	100	100	100

POWERTRAIN		PETROL PHEV		PETROL V8	
		P440e	P510e	P530	
Plug-in Hybrid Electric Vehicle (P	HEV)				-
Transmission			Automatic	Automatic	Automatic
Driveline			All Wheel Drive (AWD)	All Wheel Drive (AWD)	All Wheel Drive (AWD)
Maximum power (HP (kW)/rpm)			440 (324)/5,500-6,500*	510 (375)/5,500-6,500*	530 (390)/5,500-6,000
Maximum torque (Nm/rpm)			620/1,500-5,000	700/1,500-5,000	750/1,800-4,600
Capacity (cc)			2,996	2,996	4,395
No. of cylinders/Valves per cylinc	der		6/4	6/4	8/4
Cylinder layout			In-line	In-line	Longitudinal V
Bore/stroke (mm)			83/92.29	83/92.29	89/88.3
Compression ratio (:1)		10.5 10.5		10.5	
FUEL ECONOMY – WLTP**					
EV Range (eAER)	Combined	miles (km)	70 - 68 (113 - 109)	70 - 68 (113 - 109)	
	Low	mpg (l/100km)	-	-	14.7 - 14.3 (19.2 - 19.8)
	Medium	mpg (l/100km)	-	-	25.4 - 23.7 (11.1 - 11.9)
WLTP Consumption	High	mpg (l/100km)	-	-	30.4 - 29.1 (9.3 - 9.7)
	Extra High	mpg (l/100km)	-	-	26.9 - 25.9 (10.5 - 10.9)
	Combined	mpg (l/100km)	353.1 - 313.9 (0.8 - 0.9)	353.1 - 313.9 (0.8 - 0.9)	24.8 - 23.7 (11.4 - 11.9)
WLTP CO ₂ Emissions	Combined	g/km	18 - 21	18 - 21	259 - 270
Fuel tank capacity - useable litres	6		71.5	71.5	90
Selective Catalytic Reduction Filte	er/Gasoline Particulate Filter (SCRI	F/GPF)	•	•	•

■ Standard – Not Available.

*When combined with electric motor. **The figures provided are as a result of official manufacturer's tests in accordance with EU legislation with a fully charged battery. For comparison purposes only. Real-world figures may differ. CO₂, fuel economy, energy consumption and range figures may vary according to factors such as driving styles, environmental conditions, load, wheel fitment, accessories fitted, actual route and battery condition. Range figures are based upon production vehicle over a standardised route.

	P	PETROL V8	
PERFORMANCE	P440e	P510e	P530
Acceleration (secs) 0-60 mph (0-100 km/h)	5.7 (6.0)	5.2 (5.5)	-
Acceleration (secs) 0-60 mph (0-100 km/h) with Dynamic Launch			4.4 (4.6)
Maximum speed mph (km/h)	140 (225)	150 (242)	155 (250)
BATTERY AND CHARGING TIMES			
Battery capacity total (Usable) kWh	38.2 (31.8)	38.2 (31.8)	-
Home Charger/Wall box 7kW	5 hours to 100%	5 hours to 100%	-
DC Charger 50kW	40 mins to 80%	40 mins to 80%	-
Domestic Plug	15 hours to 100%	15 hours to 100%	-
Charging cable length (m)	5	5	-
ELECTRIC MOTOR DATA			
Maximum Power HP (kW)	142 (105)	142 (105)	-
Maximum Torque (Nm)	275	275	_
BRAKES			
Front type	Ventilated disc	Ventilated disc	Ventilated disc
Front diameter (mm)	400	400	400
Rear type	Ventilated disc	Ventilated disc	Ventilated disc
ear diameter (mm)	370	370	370
Park Brake		Electric Park Brake (EPB) integrated into brake caliper	
WEIGHTS (kg)*			
Unladen weight (EU)**	2,770	2,810	2,585
Inladen weight (DIN)†	2,695	2,735	2,510
Gross Vehicle Weight (GVW)	3,450	3,450	3,350
OWING (kg)			
Jnbraked trailer	750	750	750
Aaximum towing	2,500	2,500	3,500
/laximum coupling point (nose weight)	150	150	150
Maximum vehicle and trailer combination	5,950	5,950	6,850
ROOF CARRYING (kg)			
Maximum roof load (including cross bars)	100	100	100

- Not Available.

*Weights reflect vehicles to standard specifications. Optional extras increase weight. **Includes a 75kg driver, full fluids and 90% fuel. †Includes full fluids and 90% fuel.

			DIESEL MHEV	PETROL MHEV	
POWERTRAIN			D350	P400	
Mild Hybrid Electric Vehicle (MHE	EV)				
Transmission			Automatic	Automatic	
Driveline			All Wheel Drive (AWD)	All Wheel Drive (AWD)	
Maximum power (HP (kW)/rpm)			350 (258)/4,000	400 (294)/5,500-6,500	
Maximum torque (Nm/rpm)			700/1,500-3,000	550/2,000-5,000	
Capacity (cc)			2,997	2,996	
No. of cylinders/Valves per cylind	ler		6/4	6/4	
Cylinder layout			In-line	In-line	
Bore/stroke (mm)			83/92.31	83/92.29	
Compression ratio (:1)		15.5	10.5		
FUEL ECONOMY – WLTP*					
Seating			5/7	5/7	
	Low	mpg (l/100km)	24.4 - 21.6 (11.6 - 13.1)/23.5 - 21.7 (12.0 - 13.0)	19.9 - 19.2 (14.2 - 14.7)/19.6 - 19.2 (14.4 - 14.7)	
	Medium	mpg (l/100km)	35.8 - 34.4 (7.9 - 8.2)/35.3 - 34.4 (8.0 - 8.2)	29.4 - 27.7 (9.6 - 10.2)/29.1 - 28.0 (9.7 - 10.1)	
NLTP Consumption	High	mpg (l/100km)	46.3 - 43.5 (6.1 - 6.5)/46.3 - 43.5 (6.1 - 6.5)	35.3 - 33.2 (8.0 - 8.5)/34.9 - 33.2 (8.1 - 8.5)	
	Extra High	mpg (l/100km)	38.2 - 34.9 (7.4 - 8.1)/37.7 - 34.9 (7.5 - 8.1)	30.7 - 28.0 (9.2 - 10.1)/30.4 - 28.2 (9.3 - 10.0)	
	Combined	mpg (l/100km)	37.2 - 34.0 (7.6 - 8.3)/36.2 - 34.0 (7.8 - 8.3)	29.4 - 27.7 (9.6 - 10.2)/29.1 - 27.7 (9.7 - 10.2)	
WLTP CO ₂ Emissions	Combined	g/km	200 - 218/204 - 217	217 - 232/219 - 231	
Fuel tank capacity - useable litres	;		80	90	
Selective Catalytic Reduction Filter/Gasoline Particulate Filter (SCRF/GPF)		-/GPF)			

■ Standard.

*The figures provided are as a result of official manufacturer's tests in accordance with EU legislation with a fully charged battery. For comparison purposes only. Real-world figures may differ. CO₂, fuel economy, energy consumption and range figures may vary according to factors such as driving styles, environmental conditions, load, wheel fitment, accessories fitted, actual route and battery condition. Range figures are based upon production vehicle over a standardised route.

	DIESEL MHEV	PETROL MHEV	
PERFORMANCE	D350	P400	
Seating	5/7	5/7	
Acceleration (secs) 0-60mph (0-100km/h) with Dynamic Launch engaged	5.9 (6.3)/6.1 (6.4)	5.6 (5.9)/5.8 (6.1)	
Maximum speed mph (km/h)	145 (234)	150 (242)	
BRAKES			
Front type	Ventilated disc	Ventilated disc	
Front diameter (mm)	380	380	
Rear type	Ventilated disc	Ventilated disc	
Rear diameter (mm)	355	355	
Park Brake	Electric Park Brake (EPB) int	egrated into brake caliper	
WEIGHTS (kg)*			
Seating	5/7	5/7	
Jnladen weight (EU)**	2,569/2,666	2,519/2,616	
Jnladen weight (DIN) [†]	2,494/2,591	2,444/2,541	
Gross Vehicle Weight (GVW)	3,350/3,400	3,350/3,400	
FOWING (kg)			
Seating	5/7	5/7	
Jnbraked trailer	750	750	
Aaximum towing	3,500	3,500	
Maximum coupling point (nose weight)	150	150	
Maximum vehicle and trailer combination	6,850/6,900	6,850/6,860	
ROOF CARRYING (kg)			
Maximum roof load (including cross bars)	100	100	

			PETROL PHEV	PETROL V8	
POWERTRAIN			P440e	P530	
Mild Hybrid Electric Vehicle (MH	EV)				
Transmission			Automatic	Automatic	
Driveline			All Wheel Drive (AWD)	All Wheel Drive (AWD)	
Maximum power (HP (kW)/rpm)			440 (324)/5,500-6,500*	530 (390)/5,500-6,000	
Maximum torque (Nm/rpm)			620/1,500-5,000	750/1,800-4,600	
Capacity (cc)			2,996	4,395	
No. of cylinders/Valves per cylinc	der		6/4	8/4	
Cylinder layout			In-line	Longitudinal V	
Bore/stroke (mm)			83/92.29	89/88.3	
Compression ratio (:1)			10.5	10.5	
FUEL ECONOMY – WLTP**					
Seating			5	5/7	
EV Range (eAER)	Combined	miles (km)	70 - 68 (113 - 109)		
	Low	mpg (l/100km)	-	14.7 - 14.3 (19.2 - 19.8)/14.5 - 14.3 (19.5 - 19.8)	
	Medium	mpg (l/100km)	-	25.2 - 23.5 (11.2 - 12.0)/24.6 - 23.5 (11.5 - 12.0)	
WLTP Consumption	High	mpg (l/100km)	-	30.4 - 28.8 (9.3 - 9.8)/29.7 - 28.8 (9.5 - 9.8)	
	Extra High	mpg (l/100km)	-	26.6 - 25.7 (10.6 - 11.0)/26.6 - 25.7 (10.6 - 11.0)	
	Combined	mpg (l/100km)	353.1 - 313.9 (0.8 - 0.9)	24.6 - 23.5 (11.5 - 12.0)/24.4 - 23.5 (11.6 - 12.0)	
WLTP CO ₂ Emissions	Combined	g/km	18-21	261 - 272/264 - 272	
Fuel tank capacity - useable litres	5		71.5	90	
Selective Catalytic Reduction Filter/Gasoline Particulate Filter (SCRF/GPF)		F/GPF)			

■ Standard – Not Available.

*When combined with electric motor. **The figures provided are as a result of official manufacturer's tests in accordance with EU legislation with a fully charged battery. For comparison purposes only. Real-world figures may differ. CO₂, fuel economy, energy consumption and range figures may vary according to factors such as driving styles, environmental conditions, load, wheel fitment, accessories fitted, actual route and battery condition. Range figures are based upon production vehicle over a standardised route.

	PETROL PHEV	PETROL V8
PERFORMANCE	P440e	P530
Seating	5	5/7
Acceleration (secs) 0-60mph (0-100km/h)	5.7 (6.0)	
Acceleration (secs) 0-60mph (0-100km/h) with Dynamic Launch	-	4.5 (4.7)/4.6 (4.8)
Maximum speed mph (km/h)	140 (225)	155 (250)
BATTERY AND CHARGING TIMES		
Battery capacity total (Usable) kWh	38.2 (31.8)	
Home Charger/Wall box 7kW	5 hours to 100%	
DC Charger 50kW	40 mins to 80%	
Domestic Plug	15 hours to 100%	
Charging cable length (m)	5	-
ELECTRIC MOTOR DATA		
Maximum Power HP (kW)	142 (105)	
Maximum Torque (Nm)	275	
BRAKES		
Front type	Ventilated disc	Ventilated disc
Front diameter (mm)	400	400
Rear type	Ventilated disc	Ventilated disc
Rear diameter (mm)	370	370
Park Brake	Electric Park Brake (EPB) ir	ntegrated into brake caliper
WEIGHTS (kg)*		
Seating	5	5/7
Unladen weight (EU)**	2,810	2,626/2,725
Unladen weight (DIN) [†]	2,735	2,551/2,650
Gross Vehicle Weight (GVW)	3,450	3,350/3,430
TOWING (kg)		
Seating	5	5/7
Unbraked trailer	750	750
Maximum towing	2,500	3,500
Maximum coupling point (nose weight)	150	150
Maximum vehicle and trailer combination	3,450	6,850/6,930
ROOF CARRYING (kg)		
Maximum roof load (including cross bars)	100	100

- Not Available.

*Weights reflect vehicles to standard specifications. Optional extras increase weight. **Includes a 75 kg driver, full fluids and 90% fuel. †Includes full fluids and 90% fuel.

VEHICLE HEIGHT

Maximum height 1,870 mm

OBSTACLE CLEARANCE

Off-road height (SWB/LWB) 295 mm/294 mm Standard ride height 219 mm

TURNING CIRCLE

Kerb-to-kerb (SWB/LWB) 10.95 m/11.54 m Wall-to-wall (SWB/LWB) 11.37 m/11.96 m Turns lock-to-lock 2.78

WADING DEPTH

Maximum wading depth 900 mm*

HEADROOM

Maximum front row headroom 999 mm Maximum second row headroom (SWB/LWB/LWB 7 Seats) 996.5 mm/978.3 mm/1,005 mm Maximum third row headroom (LWB 7 Seats) 909 mm

LEGROOM

Maximum front row legroom (SWB/LWB/LWB 7 Seats) 1,013 mm/1,014 mm/1,014 mm Maximum second row legroom (SWB/LWB/LWB 7 Seats) 1,027 mm/1,220 mm/1,027 mm Maximum third row legroom (LWB 7 Seats) 864 mm

LOADSPACE CAPACITY**

Height 845.8 mm Width (SWB/LWB/LWB 7 Seats) 1,444 mm/1,444 mm/1,255 mm Width between arches (SWB/LWB/LWB 7 Seats) 1,057.3 mm/1,057 mm/1,059 mm

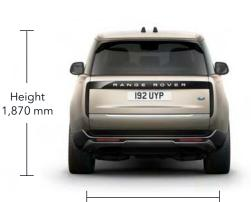
Length behind first row (SWB/LWB/LWB 7 Seats) 1,975.5 mm/2,165 mm/2,175 mm

Maximum loadspace volume behind first row (SWB/LWB/LWB 7 Seats) Dry[†] 1,841/2,176/2,050 litres Wet⁺⁺ 2,335/2,727.6/2,601 litres





Front wheel track 1,702.3 mm



Rear wheel track 1,704.3 mm



Wheelbase (SWB/LWB/LWB 7 Seats) 2,997 mm/3,197 mm/3,197 mm

Standard overall length (SWB/LWB/LWB 7 Seats) 5,052 mm/5,252 mm/5,252 mm

*Wading depth (25 deg entry and exit) 750 mm, Deep Fording depth (9 deg entry and exit) 900 mm. **Rear loadspace is reduced when Rear Executive Class seating is selected. Please contact your local retailer for more detail. [†]Dry: Volume as measured with VDA-compliant solid blocks (200 mm x 50 mm x 100 mm). ^{††}Wet: Volume as measured by simulating the loadspace filled with liquid. Please note: Figures relate to Standard Wheelbase (SWB), Long Wheelbase (LWB), and Long Wheelbase Seven Seats (LWB 7 Seats) models unless stated. Figures shown may also differ for PHEV or SV models.

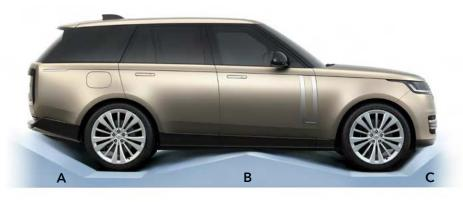


Length behind second row (SWB/LWB/LWB 7 Seats) 1,092.6 mm/1,093 mm/1,286 mm

Maximum loadspace volume behind second row (SWB/LWB/LWB 7 Seats) Dry[†] 818/818/857 litres Wet⁺⁺ 1,050/1,050/1,061 litres

Length behind third row (LWB 7 Seats) 434 mm

Maximum loadspace volume behind third row (LWB 7 Seats) Dry[†] 212 litres Wet^{††} 312 litres



	А	В	С
Ride Height	Departure Angle	Ramp Angle (SWB/LWB/LWB 7 Seats)	Approach Angle
Off-road	29.0°	27.7°/25.2°/25.2°	34.7°
Standard	24.5°	21.4°/20.1°/20.1°	26.1°

